# The Origins and Impact of Mass Incarceration

David E. Olson, Ph.D.,

Department of Criminal Justice & Criminology Center for Criminal Justice Research, Policy & Practice

Confronting the Moral Crisis of Mass Incarceration:
Understanding the Criminal Justice System and Making Change
Happen

LOYOLA

St. Chrysostom's Episcopal Church January 25, 2018

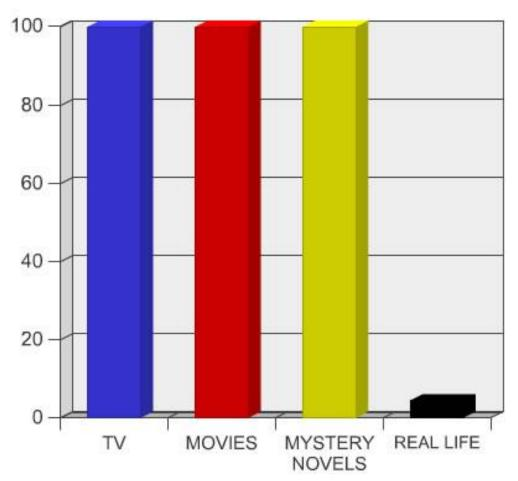
Preparing people to lead extraordinary lives

#### Things to consider

- Where are we, how did we get here, and where are we going from here?
  - Not necessarily a simple answer, and few simple solutions
  - Changing the public and policy dialog—few simple problems, and few simple solutions
  - Rhetoric from those who command the "bully pulpit" trickles down to other elected officials, the public and justice agency leaders (for better and worse)
    - "a prominent public position (such as a political office) that provides an opportunity for expounding one's views" (Merriam-Webster)
  - Change from state leaders (legislature) needed, but ultimately justice is carried out locally

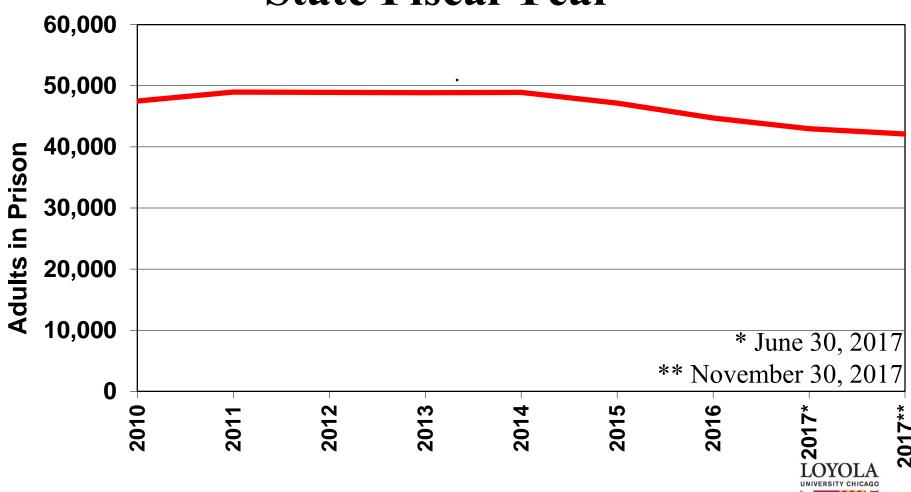
# Beware of TV, Political Rhetoric, and the Presumption that Crime=Murder

#### PERCENT OF CRIMES SOLVED

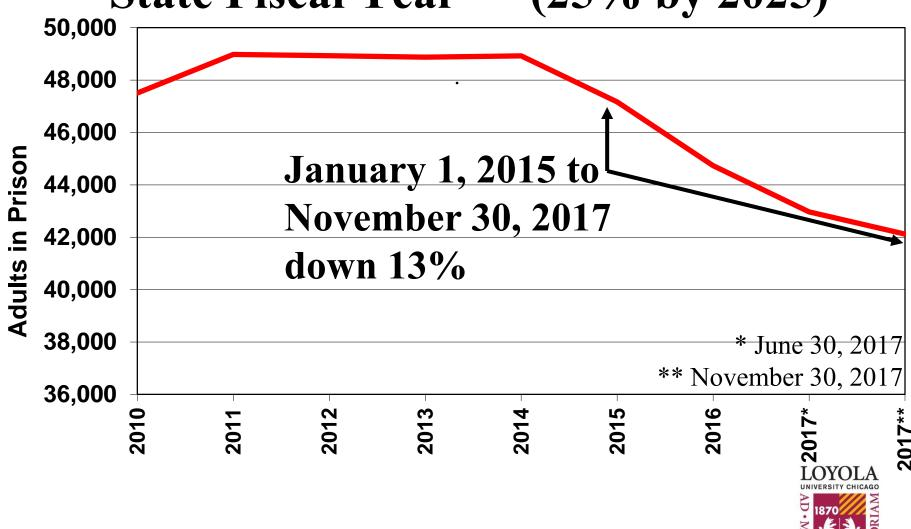




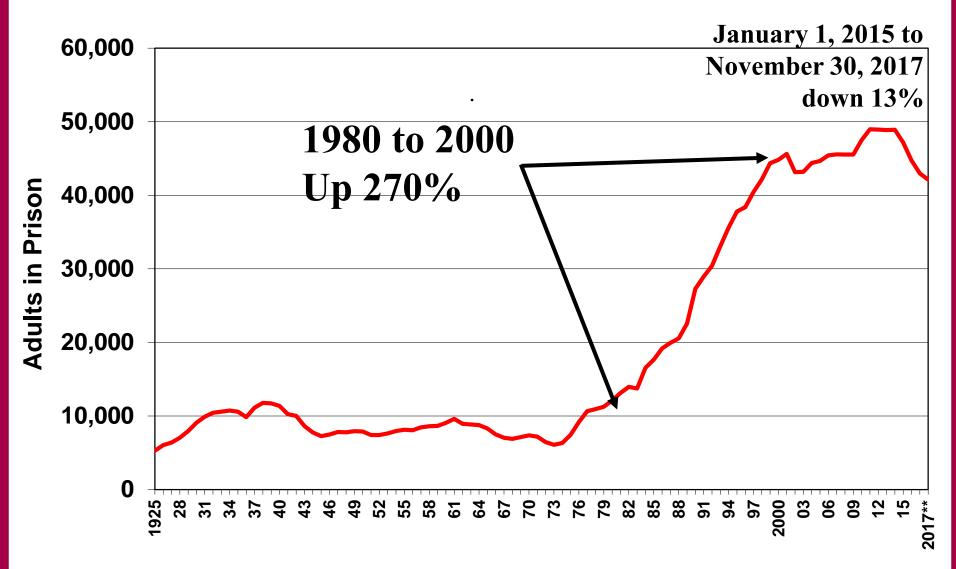
## Illinois Adult Prison Population at end of State Fiscal Year \*\*



# Illinois Adult Prison Population at end of State Fiscal Year \*\* (25% by 2025)



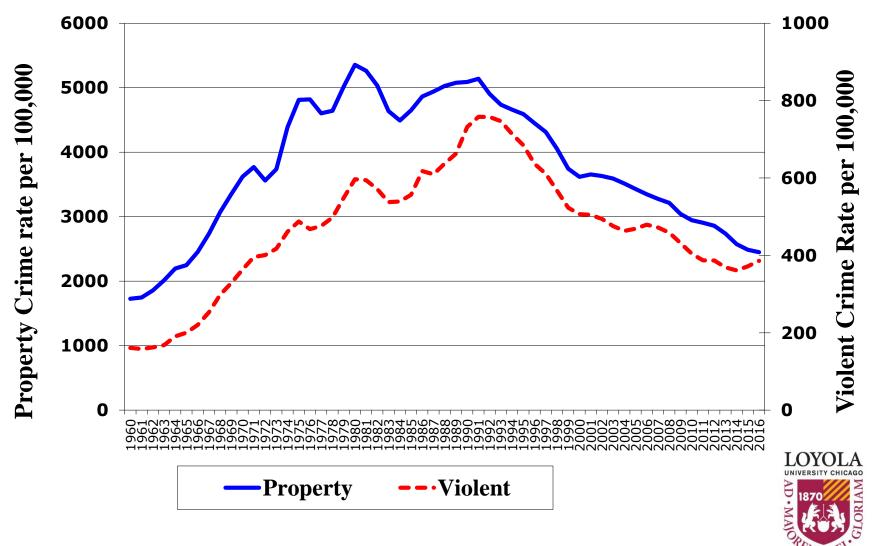
#### **Illinois Adult Prison Population**



#### The "Iron Law" of Incarceration

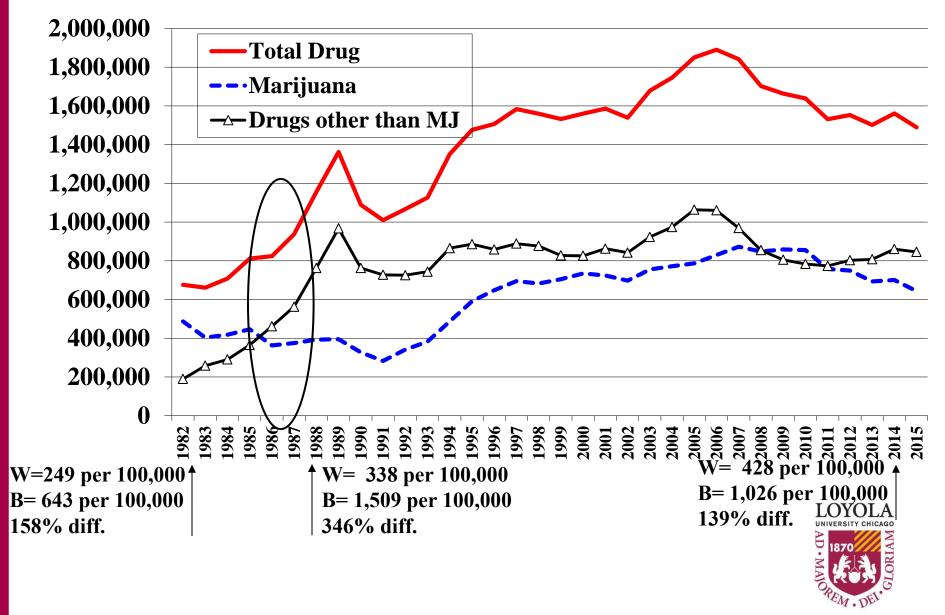
- Two factors drive prison populations—increased admissions and/or increased lengths of stay in prison
- From 1980s through 1990s, both of these occurred
  - Increase in <u>crime</u> (and <u>arrests</u>) during the 1970s, 1980s and into the early 1990s
  - Increased *felony drug arrests* due to a "real" War on Drugs
  - Trickle-down rhetoric resulted in selling drugs equaling rape & attempted murder, and *longer stays in prison* as the primary (and incentivized) response to violent crime
  - Odds of prison sentences increased
- Since 2000, admissions are down, but length of stay has continued to increase

### Reported Crime in the U.S. by Crime Type

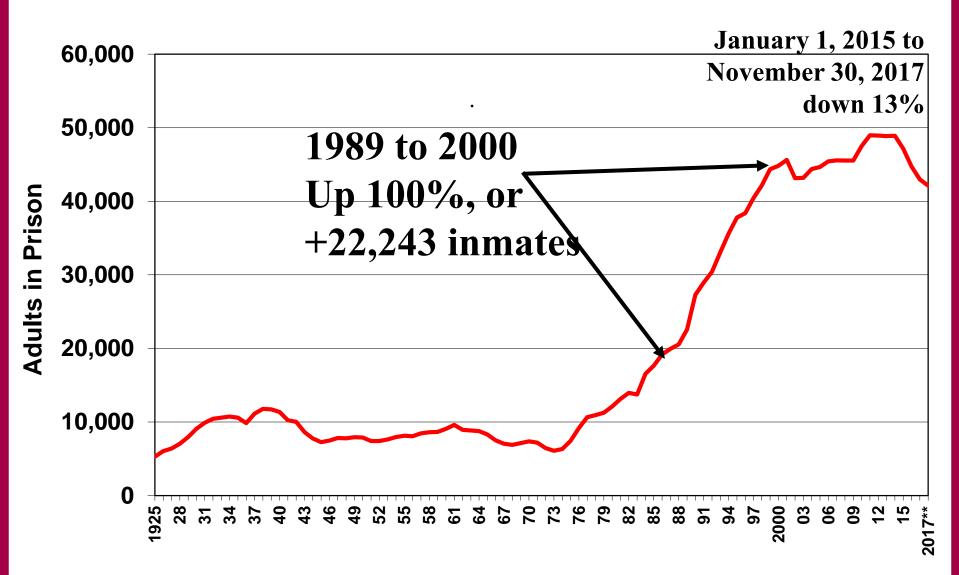


Source: http://www.bjs.gov/ucrdata/Search/Crime/State/RunCrimeStatebyState.cfm

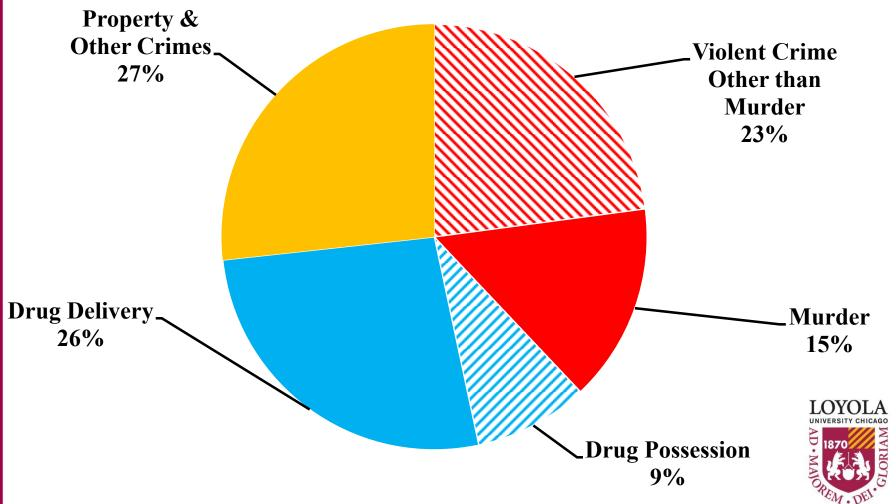
### Drug Arrests in U.S.: Police Respond



### **Illinois Adult Prison Population**

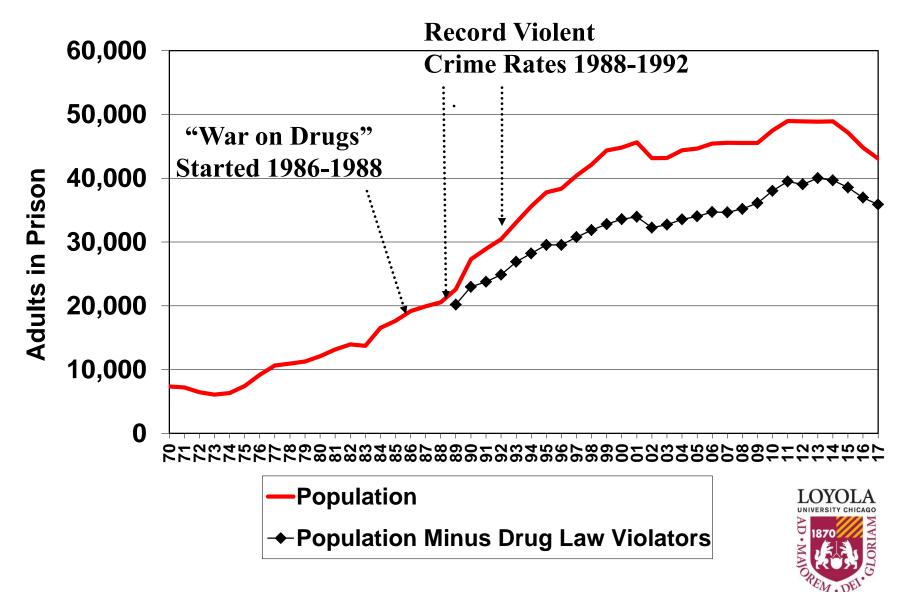


# What caused the <u>increase</u> in Illinois' prison population between 1989 and 2000?

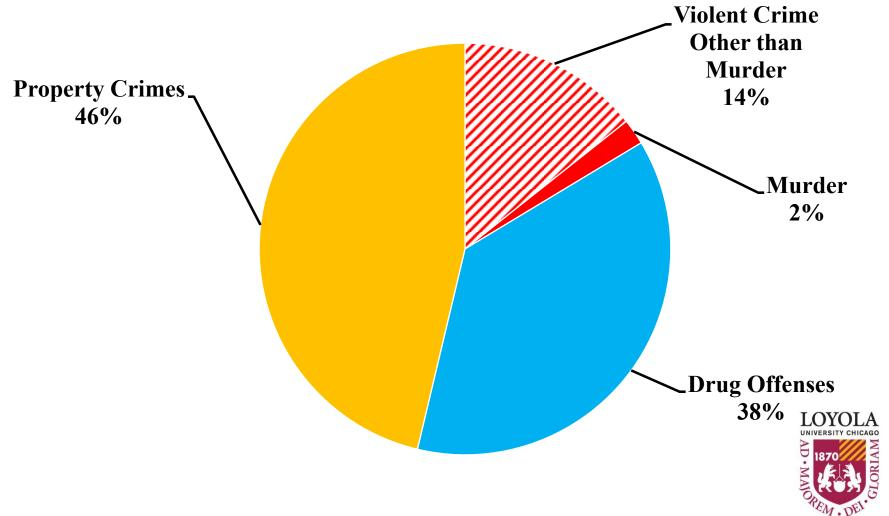


Source: Analyses by Loyola's Center of Research, Policy and Practice of data provided by the Illinois Department of Corrections' Planning and Research Unit

#### Illinois Adult Prison Population-Real and "Pretend"

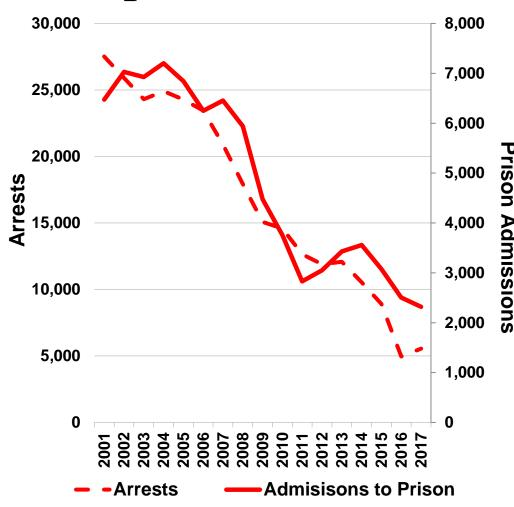


## What caused the <u>decrease</u> in Illinois' prison population between 2015 and 2017?



Source: Analyses by Loyola's Center of Research, Policy and Practice of data provided by the Illinois Department of Corrections' Planning and Research Unit

# Non-Cannabis Arrests in Chicago and the Impact on Illinois' Prison Admissions



- Admissions to IDOC from Cook County for drug offenses down 64% from 2001 to 2017
- Arrests down 80% in Chicago
- One-half of the decrease in Chicago arrests came from 3 police districts

Source: Analyses by Loyola's Center of Research, Policy and Practice of data provided by the Illinois Department of Corrections' Planning and Research Unit

#### The Impact of Mass Incarceration


- Fiscal—redistributive politics, dependence on an economic model based on incarceration, inefficient for crime reduction, opportunity costs
  - \$38,268 per inmate in 2010 (1/3 outside of IDOC's budget) (Vera Institute of Justice)
  - Every 27 people in prison costs \$1,000,000 for a year
- Adversely impacts communities
  - Admissions concentrated from specific communities
     (1/6 admissions to IDOC from 6 Chicago zip codes)
  - Coercive Mobility Hypothesis (Todd Clear)
  - Normalization & Lack of Trust in Government Institutions

### Will we have the will to close prisons?

"Keeping Pontiac Correctional Center open will ensure nearly 600 people in the region keep their jobs, prevent hundreds of families from being uprooted, and allow Pontiac to maintain one of its largest sources of revenue."

"The decision is another step in Governor Quinn's efforts to ensure greater <u>fiscal responsibility</u> in state government – the prison provides nearly 600 jobs and generates an approximate \$54.4 million in revenue for the region."

Press release from Illinois Governor Pat Quinn, March 12, 2009.

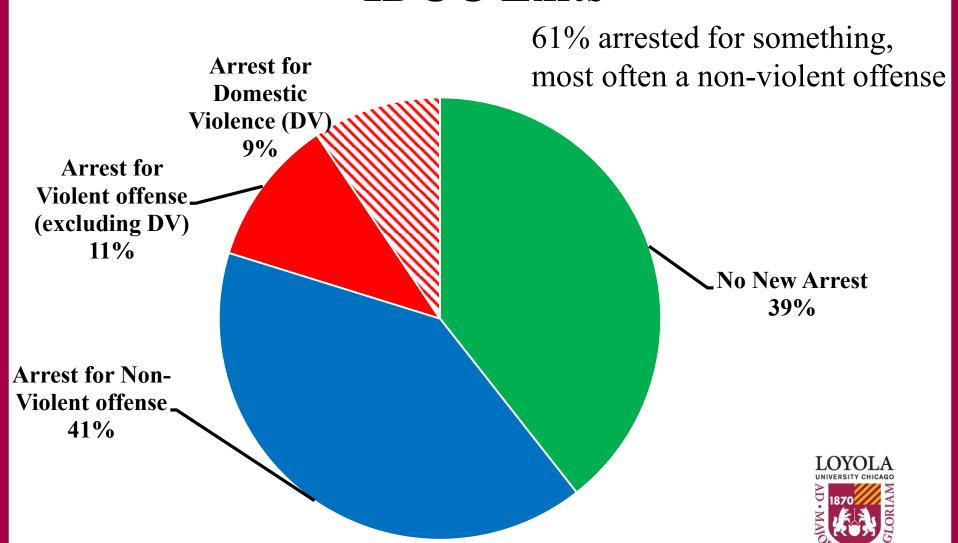


Illinois' Pontiac Correctional Center: Opened in <u>1871</u>, houses nearly 2,000 inmates.

## Impact of Mass Incarceration on Individuals

- Incarceration disrupts and strain the relationships between family members, children and those incarcerated
- Most of Illinois' inmates have children
  - 63% of male inmates and 83% of women have kids
  - Urban Institute Returning Home research found decrease in male inmates living with or financially supporting their children pre versus post-prison; decreased employment, decrease in independent living
- Average from prison to home=190 miles

### 3-Year Post-Release Rearrest Rates Among IDOC Exits



Source: Analyses by Loyola's Center of Research, Policy and Practice of data provided by the Illinois Department of Corrections' Planning and Research Unit and CHRI data generated and provided by the Research and Analysis Unit, Illinois Criminal Justice Information Authority

#### Where are we going from here?

- Almost none of the recent drop in Illinois' prison population was due to any change in the law
  - Collectively the recommendations by the State
     Commission on Criminal Justice and Sentencing
     Reform can reduce the prison population by 25%
- The conversation around drug-laws has changed
- At what point has punishment been achieved?
- It's "hip" to be effective: "smart on crime," "right on crime," "intelligence-led prosecution," "focused deterrence," "evidence-based practices"
- All politics (and most justice) is local, and needs to be supported